25 August 2023

Weekly Economic Update

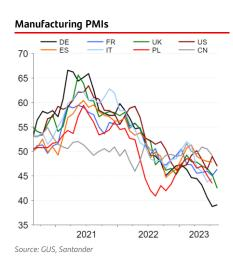
Inflation at the edge of 10%

Economy next week

- The set of domestic data published in the recent days did not give reasons for excessive optimism about economic activity at the beginning of 3Q. On the other hand, some indicators (consumer and business sentiment, changes in the credit market, retail sales, corporate investment activity) point, in our opinion, to a looming economic recovery.
- The list of domestic publications in the last week of the summer holiday period is not long, but includes important items. On Thursday we will see flash CPI inflation for August and detailed 2Q GDP data, and on Friday the August manufacturing PMI index will be out.
- The inflation reading will be particularly closely watched in the context of the NBP president's recent declaration that CPI inflation's slide to single-digit levels will open the door for the MPC's decision to cut interest rates. Our forecast suggests that CPI growth in August will be right on the edge of 10.0% y/y, which is in line with the median forecast in the Bloomberg survey. The forecast range is very narrow this time: between 9.9% and 10.2% y/y.
- The detailed GDP data will reveal what exactly was behind the weaker-than-expected 2Q result (-0.5% y/y according to the preliminary reading). Our intuition says that consumption and/or inventory changes may have been responsible for the disappointing outcome. Data covering mid-size and large companies suggest that investment growth remained strong in 2Q, and the foreign trade balance was also clearly better than a year earlier.
- As for the PMI, we expect a slight upward rebound to 44.1 points in August after strong declines in the previous two months the manufacturing PMI indices in the Eurozone countries behaved in a similar way (flash readings for August are already known). However, we emphasise that the PMI index is not, in our opinion, the best reflection of the situation in Polish industry, so we would not draw far-reaching conclusions from the behaviour of this measure. The GUS survey of economic conditions showed a slight improvement in manufacturing in August, with a marked upward rebound in the sub-index reflecting expected production.
- Abroad, a number of countries will publish detailed 2Q GDP data, there will be inflation readings in the Eurozone and the US as well as ESI business climate indexes in Europe. The key publication will again be the monthly US labour market report on Friday. On Tuesday, the Hungarian central bank will decide on interest rates - a 100bp cut in the overnight rate is expected.

Markets next week

- EURPLN has been gradually moving upwards since the beginning of August and we
 assume that the end of the month will show a similar trend, supported by the
 strengthening of the dollar against the euro, global market sentiment, but also echoes of
 the just-published draft budget for 2024, which implies a high scale of fiscal deficit and very
 high debt issuance next year.
- The government's fiscal plans for 2024 is also, in our view, an argument for higher bond yields. According to the draft, net issuance of domestic marketable bonds is expected to amount to PLN154bn next year and foreign bonds PLN38bn, compared to PLN48bn and PLN13bn respectively in 2023. Gross borrowing needs will be much higher (PLN420bn in total) due to high debt maturities next year. This outlook should be reflected in higher ASW spreads and higher government bond yields. Given the large borrowing needs in 2024, we expect an increase in the bond issuance already in the coming months the supply plan for September will be announced by the MoF on Thursday. The situation at the end of the week may be determined by CPI and PMI data in case of readings below forecasts, a strengthening at the short end of the bond and FRA/IRS curves is possible.



Economic Analysis Department:

al. Jana Pawła II 17, 00-854 Warszawa email: ekonomia@santander.pl website: <u>santander.pl/en/economic-analysis</u> Piotr Bielski +48 691 393 119 Bartosz Białas +48 517 881 807 Cezary Chrapek, CFA +48 887 842 480 Marcin Luziński +48 510 027 662 Grzegorz Ogonek +48 609 224 857

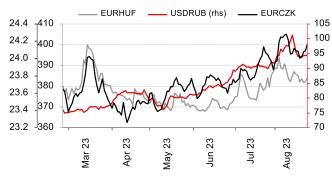
📣 Santander

EURPLN and EURUSD



Source: Refinitiv Datastream, Santander

EURCZK, EURHUF and USDRUB



Source: Refinitiv Datastream, Santander Bank Polska

Polish bond yields



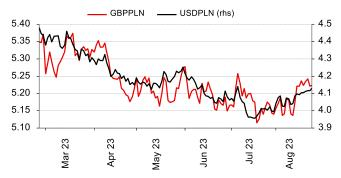
Source: Refinitiv Datastream, Santander Bank Polska

10Y bond yields



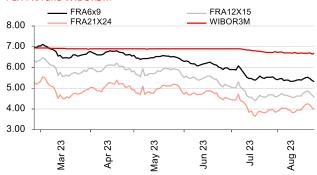
Source: Refinitiv Datastream, Santander

GBPPLN and **USDPLN**



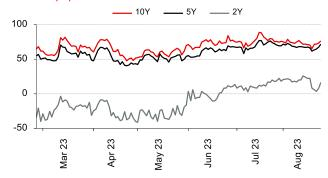
Source: Refinitiv Datastream, Santander Bank Polska

PLN FRA and WIBOR3M



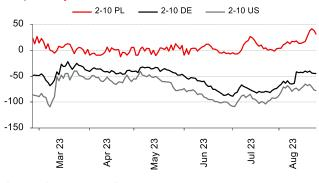
Source: Refinitiv Datastream, Santander Bank Polska

Asset swap spreads



Source: Refinitiv Datastream, Santander Bank Polska

Steepness of yield curves



Source: Refinitiv Datastream, Santander Bank Polska

Economic Calendar

COUNTRY	INDICATOR		PERIOD		FORECAST	
		PERIOD		MARKET	SANTANDER	VALUE
	МО	NDAY (28 August)				
		SDAY (29 August)				
		2Q		-		-0.6
-	Central Bank Rate Decision	Aug.23	%	-		13.00
US	Consumer Conference Board	Aug	pts	117.1		117.0
	WEDI	NESDAY (30 August)				
EZ	ESI	Aug	pct.	-		94.5
DE	HICP	Aug	% m/m	-		0.5
US	ADP report	Aug	k	-		324.0
US	GDP Annualized	2Q	% Q/Q	2.5		2.4
US	Pending Home Sales	Jul	% m/m	-		0.26
	THU	RSDAY (31 August)				
DE	Retail Sales	Jul	% m/m	-		-0.6
PL	СРІ	Aug	% y/y	10.0	10.0	10.8
PL	GDP	2Q	% y/y	-0.5	-0.5	-0.5
EZ	Flash HICP	Aug	% y/y	5.0		5.3
EZ	Unemployment Rate	Jul	%	-		6.4
US	Initial Jobless Claims	Aug.23	k	240		230
US	Personal Spending	Jul	% m/m	0.7		0.5
US	Personal Income	Jul	% m/m	0.3		0.3
US	PCE Deflator SA	Jul	% m/m	0.2		0.2
	FRI	DAY (1 September)				
HU	GDP	2Q	% y/y	-		-2.4
PL	Poland Manufacturing PMI	Aug	pts	43.7	44.1	43.5
DE		Aug	pts	38.75		39.1
EZ	· · · · · · · · · · · · · · · · · · ·	5	•	42.7		43.7
US			k	160		187
US		5				3.5
US	ISM manufacturing	Aug	pts	47.0		46.4
	EZ US US US DE PL EZ US US US US US US US US US US	CZGDP SAHUCentral Bank Rate DecisionUSConsumer Conference BoardWEDNEZESIDEHICPUSADP reportUSGDP AnnualizedUSPending Home SalesTHUIDERetail SalesPLCPIPLGDPEZFlash HICPEZUnemployment RateUSInitial Jobless ClaimsUSPersonal SpendingUSPCE Deflator SAFRIEHUGDPEZEurozone Manufacturing PMIDEGermany Manufacturing PMIUSChange in Nonfarm PayrollsUSUnemployment Rate	HUCentral Bank Rate DecisionAug.23USConsumer Conference BoardAugWEDNESDAY (30 August)EZESIAugDEHICPAugUSADP reportAugUSGDP Annualized2QUSPending Home SalesJulTHURSDAY (31 August)DERetail SalesJulPLCPIAugPLGDP2QEZFlash HICPAugUSInitial Jobless ClaimsAug.23USPersonal IncomeJulUSPCE Deflator SAJulUSPCE Deflator SAJulDEGermany Manufacturing PMIAugEZEurozone Manufacturing PMIAugUSChange in Nonfarm PayrollsAugUSUnemployment RateAugUSChange in Nonfarm PayrollsAugUSUnemployment RateAugUSChange in Nonfarm PayrollsAugUSUnemployment RateAug	CZGDP SA2Q% y/yHUCentral Bank Rate DecisionAug.23%USConsumer Conference BoardAugptsWEDNESDAY (30 August)EZESIAug% m/mDEHICPAug% m/mUSADP reportAugkUSGDP Annualized2Q% Q/QUSPending Home SalesJul% m/mTHURSDAY (31 August)DERetail SalesJul% m/mPLCPIAug% y/yPLGDP2Q% y/yEZFlash HICPAug% y/yEZFlash HICPAug% y/yEZUnemployment RateJul%USPersonal SpendingJul% m/mUSPCE Deflator SAJul% m/mUSChange in Nonfarm PAyrollsAugptsEZEurozone Manufacturing PMIAugptsUSChange in Nonfarm PayrollsAug%USUnemployment RateAug%	CZ GDP SA 2Q % y/y - HU Central Bank Rate Decision Aug.23 % - US Consumer Conference Board Aug pts 117.1 WEDNESDAY (30 August) EZ ESI Aug % m/m - DE HICP Aug % m/m - US ADP report Aug k - US GDP Annualized 2Q % Q/Q 2.5 US Pending Home Sales Jul % m/m - DE Retail Sales Jul % m/m - PL CPI Aug % y/y 10.0 PL GDP 2Q % y/y 0.5 EZ Flash HICP Aug % y/y 0 EZ Ilash HICP Aug % y/y 0 EZ Unemployment Rate Jul % - US Initial Jobless Claims Aug.23 k 240 US Personal Spending Jul % m/m 0.3	CZ GDP SA 2Q % y/y - HU Central Bank Rate Decision Aug.23 % - US Consumer Conference Board Aug pts 117.1 WEDNESDAY (30 August) EZ ESI Aug % m/m - DE HICP Aug % m/m - US ADP report Aug k - US GDP Annualized 2Q % Q/Q 2.5 US Pending Home Sales Jul % m/m - DE Retail Sates Jul % m/m - PL CPI Aug % y/y 10.0 10.0 PL GDP 2Q % y/y -0.5 -0.5 EZ Flash HICP Aug % y/y 5.0 - EZ Initial Jobless Claims Aug.23 k 240 US Personal Spending Jul % m/m 0.3 - US Personal Income Jul % m/m 0.2 - US

Source: Santander Bank Polska, Reuters, Parkiet, Bloomberg

This publication has been prepared by Santander Bank Polska S.A. for information purposes only. It is not an offer or solicitation for the purchase or sale of any financial instrument. Information presented in the publication is not an investment advice. All reasonable care has been taken to ensure that the information contained herein is not untrue or misleading. But no representation is made as to its accuracy or completeness. No reliance should be placed on it and no liability is accepted for any loss arising from reliance on it. Forecasts or data related to the past do not guarantee future prices of financial instruments or financial results. Santander Bank Polska S.A. its affiliates and any of its or their officers may be interested in any transactions. securities or commodities referred to herein. Santander Bank Polska S.A. or its affiliates may perform services for or solicit business from any company referred to herein. This publication is not intended for the use of private investors. Clients should contact analysts at and execute transactions through a Santander Bank Polska S.A. entity in their home jurisdiction unless governing law permits otherwise. Copyright and database rights protection exists in this publication.

Additional information is available on request. Please contact Santander Bank Polska S.A. Financial Management Division. Economic Analysis Department. al. Jana Pawła II 17. 00-854 Warsaw. Poland. phone +48 22 534 18 87. email ekonomia@santander.pl. http://www.santander.pl.