# **Economic Comment**

# Retail sales outcome more solid than in construction

Marcin Luziński, tel. +48 510 027 662, <u>marcin.luzinski@santander.pl</u> Grzegorz Ogonek, tel. +48 609 224 857, <u>grzegorz.ogonek@santander.pl</u>

Retail sales rose by 4.1% y/y in September vs. 4.2% y/y in August, coming between our 3.5% forecast and the market consensus of 4.5%. The result was strongly dragged down by fuels. We expect a gradual slowdown in retail sales in the coming months, given diminishing purchasing power of households. Construction output rose by just 0.3% y/y in September, down from 6.1% y/y in August, against market consensus and our forecast that there could be a slight acceleration. Output next year could be marked by significant declines. A broad deterioration in expectations was seen in October sectoral business sentiment indicators.

#### Retail sales under pressure from fuels

Retail sales rose by 4.1% y/y in September vs. 4.2% y/y in August, our forecast at 3.5% y/y and market forecast at 4.5% y/y. Durables improved somewhat to -3.7% y/y from -4.5% y/y, with non-durables fairly stable at 6.0% y/y versus 6.1% y/y in August. In seasonally adjusted terms sales improved by 0.9% m/m.

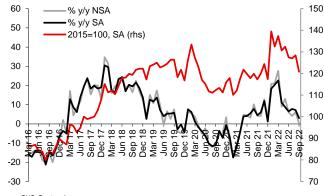
Car sales provided a quite strong performance for a second month in a row and showed – 2.9% y/y (-6.8% y/y in August). Sales of household appliances surprised to the upside and fell by 4.3% y/y versus -2.8% y/y in August. However, fuel sales were the main underperformer and fell by 10% m/m as compared to average seasonal decline at 4-5% m/m. Sales ex fuels accelerated to 9.1% y/y from 7.8% y/y. Other categories were more or less in line with expectations, but note that clothing accelerated to 25.2% y/y from 8.4% y/y in August, which was however mostly due to a very strong sales in this sector in August 2021 and then weaker in September 2021.

We are expecting retail sales to be gradually decelerating in the months to come, given diminishing purchasing power of households.

#### Construction output barely growing in October

Construction production rose by a mere 0.3% y/y in September, down from 6.1% y/y and against market consensus and our forecast that there could be an acceleration to 6.5%. The SA growth looks a bit better at 3.0% y/y, down from 7.2% y/y, but only in annual terms - the m/m collapse as large as the September one, -5.9%, was seen only once since the start of the pandemic. Recent headline prints are influenced to a great extent by swings in construction of buildings – this time the component contributed 4.5pp less to the y/y headline than in August.

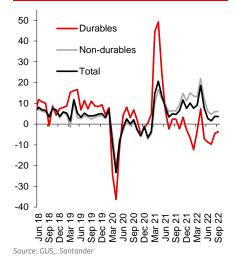
#### Construction output in Poland, %y/y



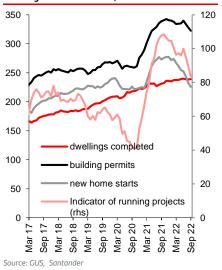
Source: GUS, Santander

Housing market activity is already falling and there is a collapse in mortgage loans. What is more, recent signals that the EU may block cohesion funds to Poland may also affect the launch of public investments next year, depressing further the results of the construction





Housing market statistics, annual sums



## Economic Analysis Department:

al. Jana Pawła II 17, 00-854 Warszawa email: ekonomia@santander.pl website: <u>santander.pl/en/economic-analysis</u> Piotr Bielski +48 22 534 18 87 Jarosław Kosaty +48 887 842 480 Marcin Luziński +48 510 027 662 Grzegorz Ogonek +48 609 224 857

21 October 2022

sector. We think that the average fall of output growth in construction may be -5% next year, with a risk of a much worse result.

# Housing market still in doldrums

Despite the poor performance of total building construction, the housing market showed a slightly improved statistics compared to August, but this was mainly due to the statistical base effect and the sector still remains deep under water. The number of completed dwellings completed rose in September by 1.6% y/y (-0.9% y/y in August), while building permits fell by 19.4% y/y (-21.0% y/y in August), and construction starts fell by 27.6% y/y (-46.3% y/y in August). The indicator of running projects fell to 83.5 points, the lowest since April 2021. In our view, the slump in the housing market will last at least a few quarters.

### Slight revision of debt and government deficit data

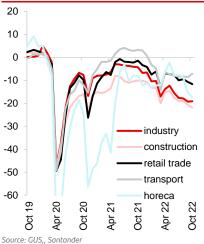
GUS published revised debt and public deficit data. The changes were minute and, for the most part, did not affect the value of the indicators compared to GDP. The change in the first decimal place only occurred for the deficit in 2021, which was revised to 1.8% of GDP from 1.9% of GDP.

#### Sectoral business expectations indexes went down

Polish sectoral business climate indicators for October showed a mixed pattern. Some improvement was felt in wholesale trade and transport, stabilisation in industry albeit at a historically low level (since 1996 the level was worse only in the first months of the pandemic), while deterioration was seen in construction, retail trade, hotels and restaurants, IT, financial and insurance services. The common element for all sectors was a decline of the expectations indexes. The monthly changes to the assessment of current situation varied across sectors. In October the share of industrial companies facing supply chain disruptions rose to 57% from 50%, while in wholesale trade fell to 36% from 45%. The general message is that slowdown continues and pessimism about the economic outlook is so far only growing.

Sectoral business sentiment indexes, SA

📣 Santander



Additional information is available on request. Please contact Santander Bank Polska S.A. Financial Management Division. Economic Analysis Department. al. Jana Pawła II 17. 00-854 Warsaw. Poland. phone +48 22 534 18 87. email ekonomia@santander.pl. http://www.santander.pl.

This publication has been prepared by Santander Bank Polska S.A. for information purposes only. It is not an offer or solicitation for the purchase or sale of any financial instrument. Information presented in the publication is not an investment advice. All reasonable care has been taken to ensure that the information contained herein is not untrue or misleading. But no representation is made as to its accuracy or completeness. No reliance should be placed on it and no liability is accepted for any loss arising from reliance on it. Forecasts or data related to the past do not guarantee future prices of financial instruments or financial results. Santander Bank Polska S.A. its affiliates and any of its or their officers may be interested in any transactions. securities or commodities referred to herein. Santander Bank Polska S.A. or its affiliates may perform services for or solicit business from any company referred to herein. This publication is not intended for the use of private investors. Clients should canadysts at and execute transactions through a Santander Bank Polska S.A. entity in their home jurisdiction unless governing law permits otherwise. Copyright and database rights protection exists in this publication.