09 September 2022

# Weekly Economic Update

# Inflation remains in focus

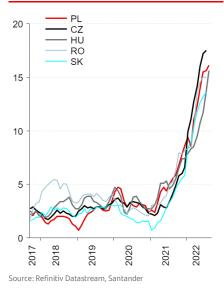
## Economy next week

- Concerns about the energy crisis in Europe are growing stronger every week. Today, an extraordinary EU summit begins in Brussels, which is expected to focus on possible measures to counteract soaring energy prices and the effects of possible energy shortages during the heating season. Among the solutions to be discussed will be the introduction of cap on Russian gas prices, changes to the energy trading rules, relaxation of state aid rules for energy companies, or windfall taxes for energy producers. Poland proposes to suspend the ETS mechanism in the first place, but this idea is not supported by the EC. The effects of these discussions may influence the behaviour of energy markets in the coming months.
- Several days ago, we published a new <u>MACROscope Lite</u> report, with macroeconomic forecasts revised, among other things, under the influence of the situation on energy markets and the worsening economic situation in Europe.
- In the coming week, alongside the still key energy issues, inflation will be the main theme.
   CPI data will be released in a number of countries, including Poland, USA, Czechia, Germany and several others. Given the very hawkish rhetoric of the major central banks, any new surprises may significantly affect expectations for further ECB and Fed actions.
- In Poland, CPI data for August will appear on Thursday, core inflation on Friday. We expect a confirmation of the flash CPI reading at 16.1% y/y and an increase in core inflation to 9.9% y/y (a new record). Although it is worth remembering that out of the last 10 inflation readings for which a flash was available (i.e. excluding January-February) there was 7 upward revisions, 1 downward revision and 2 confirmations of the preliminary reading.
- On Tuesday we will know the July balance of payments data: our forecast for the current account deficit (EUR -1.9 billion) is again below consensus (EUR -1.5 billion) and points to a further steady widening of external imbalances (rolling 12-month current account deficit around 4% of GDP).
- It is possible that the state budget results after August will be released as well. If so, a
  deterioration of the non-tax revenues should be expected due to the transfer of 90% of NBP
  profit and revenue from the sale of CO2 emissions permits to the COVID-19 fund.
- Other than that, there will be quite few critical events or data releases.

### Markets next week

- EURPLN has been moving in a range of 4.70-4.74 for the past two weeks, starting a week slightly higher and ending it with a descent to the lower limit of the range. A week ago we wrote that we thought the exchange rate was whisking up a bottom before breaking out higher, but so far this prediction has failed to materialise due to, among other things, the EURUSD rising above parity after the hawkish ECB decision. Interestingly, despite the weakening of the dollar, EURPLN failed to break through 4.70, which in our view is not a good sign of the potential for the domestic currency to strengthen. And the euro appreciation seems to us to be temporary, as the Fed is not letting up either (reverse currency wars central banks are trying to boost their currencies to make inflation fight easier) and the outlook for the US economy looks better than the European one. The zloty is also unsupported by the contrast between the hawkish rhetoric of the ECB and the Fed and the <u>much softer rhetoric of the NBP</u>, and by news from Brussels suggesting an increase in chances that Hungary could unlock recovery fund money faster than Poland. All in all, we assume EURPLN to remain in its current range, or move upwards if EURUSD retreats clearly below 1.0.
- For the debt market, inflation data in the coming days will be important. We rather **bet on a continuation of yield increases in core markets**, which may also push the domestic curve, probably more at the long end than the short end, due to the NBP's signalled intention to slow down rate hikes in the coming months. Volatility remains high, so large swings in the trend are to be expected.

#### Inflation rates in CEE, % y/y

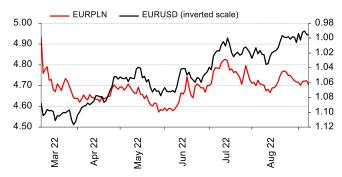


#### **Economic Analysis Department:**

al. Jana Pawła II 17, 00-854 Warszawa email: ekonomia@santander.pl website: <u>santander.pl/en/economic-analysis</u> Piotr Bielski +48 691 393 119 Jarosław Kosaty +48 887 842 480 Marcin Luziński +48 510 027 662 Grzegorz Ogonek +48 609 224 857

# 📣 Santander

#### EURPLN and EURUSD



Source: Refinitiv Datastream, Santander

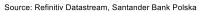
#### EURCZK, EURHUF and USDRUB



Source: Refinitiv Datastream, Santander Bank Polska

#### Polish bond yields



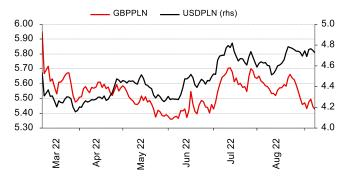


#### 10Y bond yields



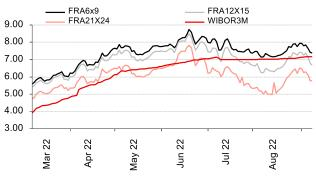
Source: Refinitiv Datastream, Santander

**GBPPLN** and **USDPLN** 



Source: Refinitiv Datastream, Santander Bank Polska

#### PLN FRA and WIBOR3M



Source: Refinitiv Datastream, Santander Bank Polska

Asset swap spreads



Source: Refinitiv Datastream, Santander Bank Polska

Steepness of yield curves 2-10 PL \_ 2-10 US 2-10 DE 100 50 0 -50 -100 -150 Aug 22 Jun 22 22 22 Jul 22 May 22 Mar Apr

Source: Refinitiv Datastream, Santander Bank Polska

### Economic Calendar

TIME						FORECAST	
CET	COUNTRY	INDICATOR	PERIOD		MARKET	SANTANDER	VALUE
		MONDAY	(12 September)				
09:00	CZ	CPI	Aug	% y/y	17.7		17.5
		TUESDAY	(13 September)				
08:00	DE	HICP	Aug	% m/m	0.4		0.4
11:00	DE	ZEW Survey Current Situation	Sep	pts	-50.1		-47.6
14:00	PL	Current Account Balance	Jul	€mn	-1490	-1861	-1468
14:00	PL	Trade Balance	Jul	€mn	-1320	-1330	-849
14:00	PL	Exports	Jul	€mn	26708	25905	28076
14:00	PL	Imports	Jul	€mn	28080	27235	28925
14:30	US	CPI	Aug	% m/m	-0.1		0.0
		WEDNESDA	Y (14 September)				
11:00	ΕZ	Industrial Production SA	Jul	% m/m	-0.7		0.7
		THURSDAY	( (15 September)				
	PL	Central Budget Cumul.	Aug	mn PLN	-		34660
10:00	PL	CPI	Aug	% y/y	16.1	16.1	15.6
14:30	US	Initial Jobless Claims		k	235.0		222.0
14:30	US	Retail Sales Advance	Aug	% m/m	0.0		0.0
15:15	US	Industrial Production	Aug	% m/m	0.2		0.56
		FRIDAY (	16 September)				
11:00	ΕZ	HICP	Aug	% y/y	9.1		9.1
14:00	PL	CPI Core	Aug	% y/y	9.8	9.9	9.3
16:00	US	Michigan index	Sep	pts	59.3		58.2

Source: Santander Bank Polska, Reuters, Parkiet, Bloomberg

This publication has been prepared by Santander Bank Polska S.A. for information purposes only. It is not an offer or solicitation for the purchase or sale of any financial instrument. Information presented in the publication is not an investment advice. All reasonable care has been taken to ensure that the information contained herein is not untrue or misleading. But no representation is made as to its accuracy or completeness. No reliance should be placed on it and no liability is accepted for any loss arising from reliance on it. Forecasts or data related to the past do not guarantee future prices of financial instruments or financial results. Santander Bank Polska S.A. its affiliates and any of its or their officers may be interested in any transactions. securities or commodities referred to herein. Santander Bank Polska S.A. or its affiliates may perform services for or solicit business from any company referred to herein. This publication is not intended for the use of private investors. Clients should canadysts at and execute transactions through a Santander Bank Polska S.A. entity in their home jurisdiction unless governing law permits otherwise. Copyright and database rights protection exists in this publication.

Additional information is available on request. Please contact Santander Bank Polska S.A. Financial Management Division. Economic Analysis Department. al. Jana Pawła II 17. 00-854 Warsaw. Poland. phone +48 22 534 18 87. email ekonomia@santander.pl. http://www.santander.pl.