Acquisition of Core Deutsche Bank Polska & DB Securities S.A.

14 December 2017



Disclaimer

This presentation (the "Presentation") has been prepared by Bank Zachodni WBK S.A. ("BZ WBK") solely for information purposes and is addressed to investors and analysts. This Presentation should not be treated as part of an invitation or offer to sell any securities, invest or deal in, or a solicitation of an offer to purchase, any securities or a recommendation to conclude any transaction or any promotional campaign, in particular with respect to the securities of BZ WBK.

This Presentation contains forward-looking statements including, without limitation, statements concerning our future business development and economic performance. While these forward-looking statements represent our judgment and future expectations concerning the development of our business, a number of risks, uncertainties and other important factors could cause actual developments and results to differ materially from our expectations. Forward-looking statements speak only as of the date on which they are made and are based on the knowledge, information available and views taken on the date on which they are made; such knowledge, information and views may change at any time.

The information provided herein was included in current or periodic reports published by BZ WBK or is additional information that is not required to be reported by BZ WBK as a public company. The information contained in this Presentation is subject to, and must be read in conjunction with, all other publicly available information.

All statements related to the future performance of BZ WBK, Deutsche Bank Polska S.A. ("DB Polska") or DB Securities S.A. ("DB Securities") including, without limitation, those regarding the financial position, business strategy, plans and objectives concerning future operations of these entities are not and may not be read as financial projections or forecasts of these entities. Such statements depend on numerous assumptions regarding these entities' present and future business strategies and the environment in which they will operate in the future, and involve known and unknown risks, uncertainties and other important factors that could cause the actual results, performance or achievements of BZ WBK, DB Polska or DB Securities (as the case may be) to materially differ from future results, performance or achievements expressed or implied by such statements.

The proposed transaction described in this Presentation will be conducted in full compliance with relevant provisions of Polish law.

In no event may the content of this Presentation be construed as any type of explicit or implicit representation or warranty made by BZ WBK or its representatives. Further, neither BZ WBK nor any of its representatives shall be liable in any respect whatsoever (whether in negligence or otherwise) for any loss or damage that may arise from the use of this Presentation or of any information contained herein or otherwise arising in connection with this Presentation.

BZ WBK does not undertake to publish any updates, modifications or revisions of the information, data or statements contained herein should there be any change in the strategy or intentions of BZ WBK, or should facts or events occur that affect BZ WBK's strategy or intentions, unless such reporting obligations arise under the applicable laws and regulations.

This presentation is not intended for distribution to, or use by any person or entity in any jurisdiction or country where such distribution or use would be contrary to local law or regulation or where such distribution would require any filing or registration to be made.

Note: Statements as to historical performance or financial accretion are not intended to mean that future performance, share price or future earnings (including earnings per share) for any period will necessarily match or exceed those of any prior year.

Transaction highlights

Transaction perimeter

- Bank Zachodni WBK, S.A. ("BZ WBK S.A."; BZ WBK S.A. together with its subsidiaries and affiliates "BZ WBK") will
 acquire the retail and SME business ("Core DB Polska") of Deutsche Bank Polska S.A. ("DB Polska") from
 Deutsche Bank AG ("DB AG") excluding, inter alia, FX mortgages, the Corporate & Investment Banking business of
 DB Polska and DB Polska's retained cost base
 - Transaction perimeter also includes DB Securities S.A. ("DB Securities"), a Polish brokerage house
- Core DB Polska had PLN 18.2bn gross customer loans, PLN 10.4bn customer deposits and PLN 6.9bn AuM as of June 30, 2017
- Core DB Polska to be transferred to BZ WBK with equity equivalent of 13.875% CET1 ratio at closing
- BZ WBK to repay DB AG intragroup funding on the demerger effective date

Purchase price

- Preliminary purchase price amounts to PLN 1,290m* at signing and consists of:
 - PLN 1,270m for Core DB Polska, implying a P/TBV multiple of c. 0.6x on 2017E PLN 2,000m** tangible book value
 - PLN 20m*** for DB Securities, implying a 2017E P/TBV multiple of c. 0.6x

Transaction structure

- BZ WBK S.A. to acquire Core DB Polska and DB Securities in exchange for PLN 1,290m to be paid in a mix of stock (80% of total) and cash (20% of total)
- BZ WBK S.A. to issue 2.75m**** new shares to DB AG, implying a 2.7% stake in BZ WBK S.A.
- Core DB Polska to be demerged from DB Polska and transferred to BZ WBK S.A.

Approval and timetable

- Following receipt of regulatory approvals and operational readiness, the transaction is expected to be closed by Q4 2018
- IT migration expected to be completed immediately post closing

Source: BZ WBK, Deutsche Bank Polska

- * Subject to adjustments at closing
- ** Tangible book value estimated assuming 13.875% CET1 ratio and December 2017E RWAs of PLN 14.4bn, before NAV adjustments at closing
- *** Final purchase price subject to adjustment related to equity at closing
- **** Based on the arithmetic average of VWAPs of BZ WBK's shares on the WSE during the 30 days before and excluding signing date (i.e. before and excluding 14 December 2017)

Transaction rationale

Strategic rationale

- Enables BZ WBK to strengthen its position in the Polish banking sector
- · Highly complementary business franchise and cultural fit
- Strengthening of BZ WBK's position in attractive affluent, private banking, and SME segments
- Reinforcement of BZ WBK's SME sales network (e.g. Silesia region)
- Attractive low risk client base of Core DB Polska
- Dilution of FX mortgage exposure weighting in BZ WBK's loan portfolio
- Attractive value creation with limited capital impact of c. 65bps on BZ WBK's September 2017 CET1 ratio*
- Negligible impact on Santander Group's September 2017 fully loaded CET1 ratio of less than 1bp

Synergies

- Significant cost synergy potential with fully phased pre-tax cost efficiencies of PLN 129m (3.8%** of the combined 2016 cost base) by 2021
- Potential further upside from cheaper funding and cross-selling opportunities
- Total integration costs amounting to PLN 255m pre-tax spread through 2018 2021 compared to PLN 335mm cost synergies during that period

EPS accretion and ROI

- EPS accretion from 2019 onwards (from 2018 onwards excluding integration costs). 5% EPS accretion expected from 2021 onwards***
- Estimated ROI of 15.5%*** by 2021, above BZ WBK's cost of capital

Source: BZ WBK, Santander Group, Deutsche Bank Polska

- * Based on preliminary purchase price of PLN 1,290m and current level of estimated NAV adjustments at closing
- ** Based on 2016 figures excluding one offs, including regulatory costs apart from bank levy
- *** Excluding integration costs

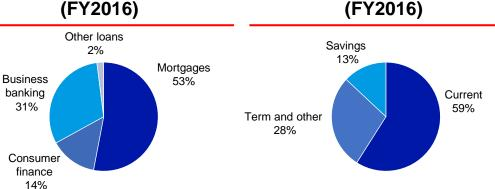


Brief overview of Core DB Polska

Overview

- Core DB Polska is a carve-out from DB Polska excluding FX mortgages and Corporate and Investment Banking Division
- Offers retail banking, business banking and private banking businesses through a network of 113 branches and 1,452 FTEs
- Focus on affluent, private and SME clients complementary to BZ WBK's franchise
- Solid financial metrics:
 - Gross customer loans, customer deposits and AuMs increased at a CAGR of 10%, 5% and 19% respectively during 2014-H1'17
 - Best in class asset quality with NPL and NPL coverage ratios of 2.7% and 76%** respectively as
 of December 2016
 - Strong capitalization at 13.875% CET1 ratio

Gross customer loans (FY2016)



Gross loans: PLN 17.4bn

Client deposits: PLN 9.5bn

Customer deposits

Source: Deutsche Bank Polska

- Excludes EIR adjustment and accrued interest
- ** 115% including collateral and insurance
- ** Including bank levy, resolution levy, DGS levy and other recurring regulatory charges; H1'17 resolution levy includes 50% of annual fee paid
- *** Excluding regulatory charges
- ***** Over end of period gross loans

Key financials of Core DB Polska

PLNm	FY2016	H1'17	
Gross customer loans*	17,419	18,244	
Net customer loans*	16,994	17,815	
Total assets	17,594	18,401	
Customer deposits	9,491	10,406	
Parent funding	6,047	5,766	
Shareholders' equity	1,875	2,044	
Net interest income	407	196	
Net F&C income	281	153	
Net revenues	688	349	
OPEX ex. regulatory charges	(340)	(175)	
Regulatory charges***	(97)	(54)	
Loan loss provisions	(92)	(46)	
Income tax	(43)	(23)	
Net income	116	51	

AuM	5,964	6,899	
Cost / income****	49.4%	50.2%	
Cost of risk****	0.53%	0.50%	
ROE	6.5%	5.2%	
CET1 ratio	13.875%	13.875%	

Multi-channel distribution network with a nationwide presence in 72 cities in Poland

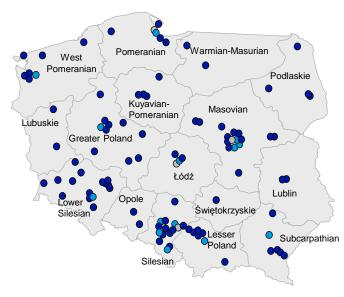
Overview of Core DB Polska distribution network (FY2016)

External network **Bricks and mortar** Other channels 113* branches **265** exclusive agents 81% clients with online access 80% of leases shorter than **5** years 4 Private Banking centres 228 mobile sales 1m calls received through call centre advisers 13 Business Banking centres 1,559 intermediaries **50k** transactions completed through 86 ATMs e-Commerce websites

BZ WBK will benefit from access to Core DB Polska's specialized mortgage origination agents

Source: Deutsche Bank Polska
* Includes 3 owned branches

Branch network focused on the most affluent regions of Poland

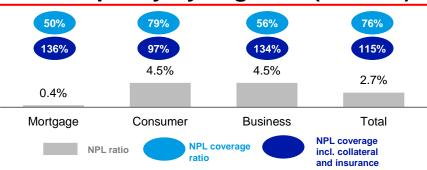


- Retail branches
- Private banking centres
- Business banking centres

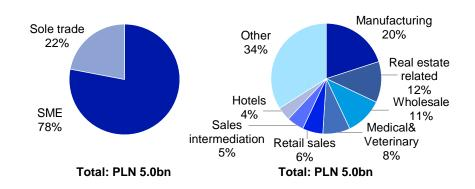
Significant overlap with BZ WBK's existing network

Best in class asset quality metrics coupled with diversified and high quality loan portfolio

Asset quality by segment (FY2016)

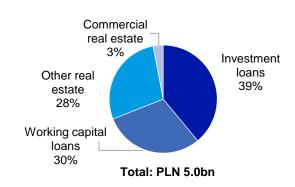


Split of business loans by type of client and industry (FY2016)



Source: Deutsche Bank Polska

Gross business loans by type (FY2016)



Comments

- No FX mortgages in the transaction perimeter
- Average mortgage LTV of 76% as of December 2016
 - 79% of mortgages with LTV < 90%
 - 95% of mortgage with LTV <100%
- Predominantly high income mortgage clients, 71% rated BBB+ or higher as of December 2016
- Weighted average debt / income of consumer finance loans as of December 2016: 61%
- Top 20 business clients contribute to only 6% of total business credit balances as of December 2016



Strategic rationale

- BZ WBK increases its size and strengthens its position in the Polish banking sector, increasing its loan market share from 10.1% to 11.7% (from PLN 111bn to PLN 130bn)*
- 2 Attractive client base and highly complementary business franchise:
 - 2.A Transaction allows BZ WBK to significantly improve its position in the growing private banking and affluent segments with 91k clients and PLN 16.7bn business volume**
 - BZ WBK to strengthen its position in the mass segment with 234k clients and PLN 6.6bn business volume**
 - In addition, BZ WBK to strengthen the SME segment with 39k clients and PLN 9.4bn business volume**
- Transaction will reduce BZ WBK's FX mortgage loans relative weighting (Core DB Polska has no FX mortgages) from 12.5% to 10.7%*
 - Expected further dilution of FX mortgage loans in total loan portfolio at the end of 2018

Source: BZ WBK, Deutsche Bank Polska, NBP, KNF

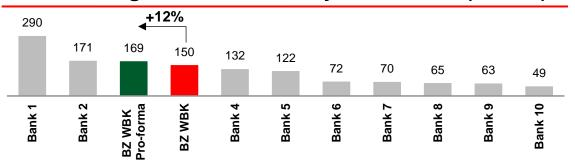
^{*} Figures for BZ WBK as of September 2017 and Core DB Polska figures as of June 2017

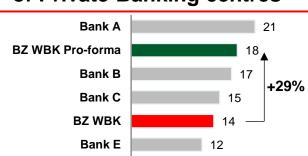
^{**} Figures as of December 2016. Business volume includes gross customer loans, customer deposits and AuM

1 Transaction would allow BZ WBK to consolidate its position in the Polish banking sector



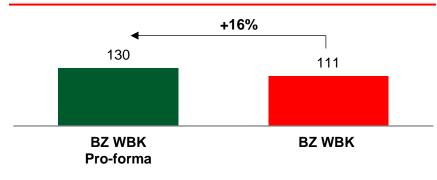
Ranking of Polish banks by # of Private Banking centres**

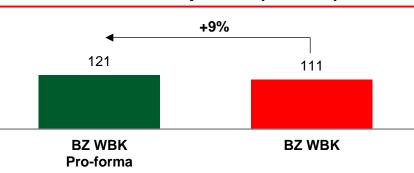




Customer loans (PLNbn)*

Customer deposits (PLNbn)*





- Acquisition of Core DB Polska will substantially increase BZ WBK's September 2017 market shares:
 - Loans: from 10.1% to 11.7%*
 - Deposits: from 10.1% to 11.0%*

Source: BZ WBK, Deutsche Bank Polska, financial reports and websites of Polish banks

- * Figures for Core DB Polska as of June 2017, figures for BZ WBK and other Polish banks as of September 2017
- ** Based on company websites dated December 11, 2017



2 Attractive client base and highly complementary business franchise

Key business volume by client type

		Private	Affluent	Mass	Business clients	
Client business volume (PLN bn)*	Gross loans	1.0	5.4	5.4	5.6	
	Customer deposits	2.7	2.5	0.9	3.3	
	AuM	3.9	1.2	0.3	0.5	
	Clients	• ~11k clients	• ~80k clients	• ~234k clients	• ~39k clients	

- Wealth accumulation in Poland will push for Private/Affluent Banking development in the Country
- Leverage Core DB Polska's open architecture model to offer products to select BZ WBK's private banking clients

- Affluent segment is a good complement for BZ WBK VIP model. Build a larger pool of affluent customers
- Affluent clients with potential to become private banking customers
- Mass to be integrated into BZ WBK model → processes can be "industrialised"
- Lower penetration than BZ WBK's mass clients (opportunity for cross-selling)
- Good fit with BZ WBK's existing franchise
- Customers are/can become Private / Affluent Banking customers as well creating a "virtuous circle"
- Professionals that own business / SMEs. Doctors, lawyers (private practice)

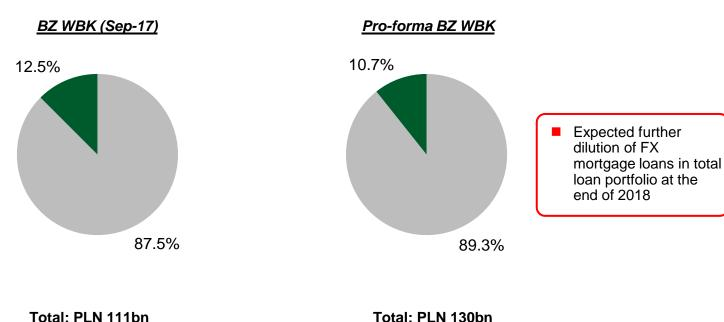
Source: BZ WBK, Deutsche Bank Polska

^{*} Figures as of December 2016



■ Transaction will dilute BZ WBK's mortgage loan portfolio denominated in FX

FX mortgage portfolio dilution*



Total: PLN 111bn

FX mortgage

portfolio

BZ WBK's remaining loans

Source: BZ WBK. KNF

Figures for BZ WBK as of September 2017 and Core DB Polska figures as of June 2017



Financial impacts

- A Significant efficiencies by sharing best practices with fully phased synergies pre-tax of PLN 129m achieved in 2021 despite absorbing a very streamlined cost base from Core DB Polska
- B.1 EPS accretive transaction from 2019 (2018 excluding integration costs)
- B.2 Attractive ROI of 15.5%*, above BZ WBK cost of capital, by 2021
- C Limited capital impact of 65bps on BZ WBK's CET1 ratio (15.3% pro-forma CET1 ratio as of September 2017)

^{*} Excluding integration costs

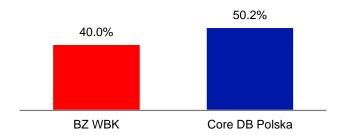


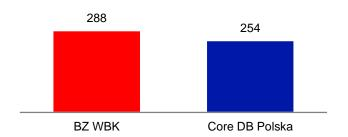
▲Significant synergy potential

Efficiency and productivity metrics (H1'17)

C/I excluding regulatory costs

(Gross loans + deposits) per branch (PLNm)





Substantial headroom to generate efficiencies by sharing best practices and streamlining Core DB Polska's & BZ WBK's operations to the best-class

Source: BZ WBK, Deutsche Bank Polska



△Significant synergy potential (cont'd)

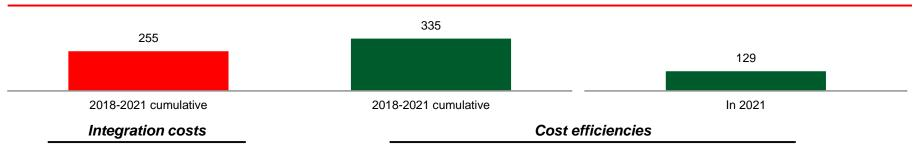
Cost efficiencies and integration costs

- Potential to improve operating efficiency by leveraging BZ WBK's capabilities and best practices as well as benefits of scale
- Fully phased-in cost efficiencies represent 3.8% of the combined 2016 cost base*, substantially more conservative than cost efficiencies of 13.6%** of combined cost base announced in precedent M&A transactions in Poland
 - Total pre-tax cost synergies of c. PLN 335m spread over 2018 2021
 - Total pre-tax restructuring costs of c. PLN 255m spread over 2018 -2021
 - BZ WBK would have pro-forma cost to income ratio of 45.4%* assuming fully phased cost efficiencies

Revenue and funding synergies

- Potential additional upside from revenue and funding synergies not reflected in the current analysis
- Key sources of revenue and funding synergies include:
 - Cross selling due to application of best practices in the combined entity
 - Significant strengthening of BZ WBK's private banking business including knowledge transfer
 - Efficiency improvements in the combined distribution network
 - Convergence of Core DB Polska's cost of funding towards BZ WBK's levels

Cost efficiencies and integration costs (pre-tax, PLNm)



BZ WBK's proven integration track record would lead to high probability of realization of efficiencies

Source: BZ WBK, Deutsche Bank Polska, financial reports and presentations of Polish banks

- * Based on 2016 figures excluding one offs, including regulatory costs apart from bank levy
- ** Based on the average of the % of cost efficiencies over combined cost base announced in BZ WBK / Kredyt Bank, BNP / BGŻ, PKO BP / Nordea, Raiffeisen / Polbank, Alior Bank / Meritum and Alior Bank / Core BPH deals (including announced revisions of estimates)



BEPS accretive transaction from 2019 onwards

PLNm	2018E	2019E	2020E	2021E
Accretion / (dilution) (%) (excl. integration costs)*	+2.1%	+3.9%	+4.1%	+4.6%
Accretion / (dilution) (%)**	(0.9%)	+0.7%	+3.4%	+4.2%
ROI (excl. integration costs)***	7.7%	12.0%	13.6%	15.5%
ROI****	2.9%	6.2%	12.2%	14.7%

Acquisition is EPS accretive from 2019 onwards (2018 onwards excluding integration costs)

5% EPS accretion in 2021 excluding integration costs

Source: BZ WBK, Deutsche Bank Polska, Bloomberg

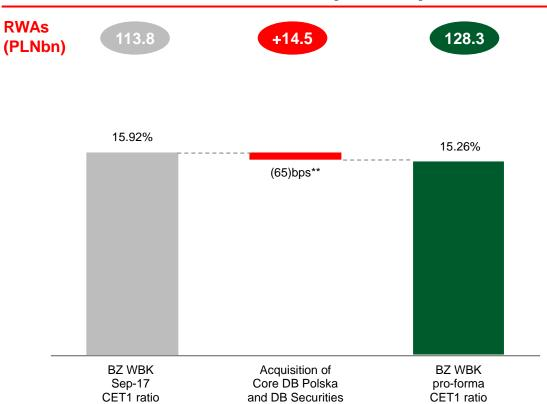
Note: The information outlined above being the financial data should not be construed as financial projections or forecasts. These data have been derived from publicly available sources (including Bloomberg, where noted) or prepared by research analysts based on publicly available sources. These data may not prove to be accurate and may differ from actual future results.

- * (BZWBK net income (Bloomberg consensus) + Core DB Polska and DB Securities net income + cost synergies post-tax) divided by (current number of BZ WBK's shares + proforma issuance of 2.75m of new BZ WBK shares)
- ** (BZWBK net income (Bloomberg consensus) + Core DB Polska and DB Securities net income + cost synergies post-tax integration costs post-tax) divided by (current number of BZ WBK's shares + pro-forma issuance of 2.75m of new BZ WBK shares)
- *** (Core DB Polska and DB Securities net income + cost synergies post-tax) divided by total consideration of PLN 1,290m increased by current estimate of NAV adjustments
- **** (Core DB Polska and DB Securities net income + cost synergies post-tax integration costs post-tax) divided by total consideration of PLN 1,290m increased by current estimate of NAV adjustments



■ Manageable capital impact of 65bps

Capital impact on BZ WBK



- Limited capital impact of acquisition of Core DB Polska and DB Securities given attractive price and new shares issued to finance 80% of the total consideration
- Estimated RWA increase of PLN 14.5bn is the sum of PLN 14.4bn 2017E RWA of Core DB Polska and PLN 0.1bn RWA increase related to DB Securities*
- 2017E Core DB Polska CET1 capital based on 2017E RWA of PLN 14.4bn and 13.875% CET1 ratio agreed with DB AG

^{**} Including current estimate of NAV adjustments



Applying a 250% risk weighting to DB Securities' equity

Timeline

4Q 2017

1Q 2018

2Q 2018

3Q 2018

4Q 2018

Signing of the transaction

KNF approval of transaction

Competition clearance

BZ WBK S.A. AGM & Issue of new shares

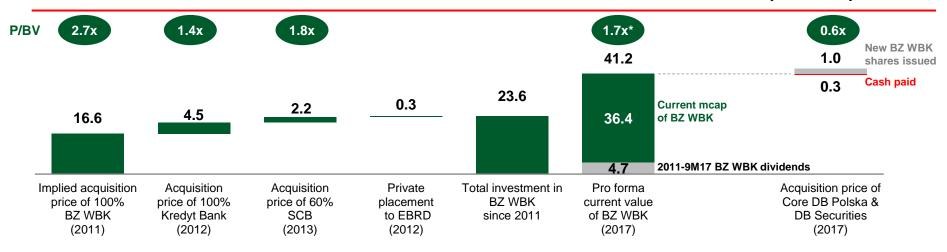
Demerger execution & Closing

Admission of new shares



BZ WBK disciplined delivery on Santander Group strategy has resulted in large value creation since the acquisition by Santander in 2011

Total investment in BZ WBK since 2011 vs. current market value (PLN bn)



BZ WBK's share price outperformance**



- Consistent track record in delivering on acquisitions in Poland
- Almost doubling of investment reflected in BZ WBK's current market cap
- Strong share price outperformance vs. the rest of the sector

Source: BZ WBK, Deutsche Bank Polska, Bloomberg as of December 13, 2017

- * September 2017 P/BV multiple as of December 13, 2017
- ** Vs. last share price before announcement of Santander's acquisition of BZ WBK (September 10, 2010)

*** Including dividends paid

Key takeaways

- ✓ BZ WBK increases its size and strengthens its position in the Polish banking sector, increasing combined loan market share to 11.7% from 10.1% currently
- ✓ Focus on Retail Business complementary to BZ WBK, gaining attractive and profitable clients while assuming limited underlying cost base
- ✓ Financially attractive transaction given considerable potential for cost synergies, EPS accretion, ROI above BZ WBK's cost of capital and low capital consumption
- ✓ Significant cost synergy potential with fully phased pre-tax synergies of c. PLN 129m (3.8% of the combined 2016 cost base*) by 2021
- ✓ Further potential upside from funding and revenue synergies including leveraging on Core DB Polska's expertise to build a strong Private Banking franchise in BZ WBK

^{*} Based on 2016 figures excluding one offs, including regulatory costs apart from bank levy

